UNITED STATED DISTRICT COURT for the EASTERN DISTRICT OF NEW YORK

MEDIATION REPORT

July 1, 2007 - June 30, 2008

ALTERNATIVE DISPUTE RESOLUTION

Gerald P. Lepp, Alternative Dispute Resolution Administrator

Kevinraj Bhatia, ADR Student Intern

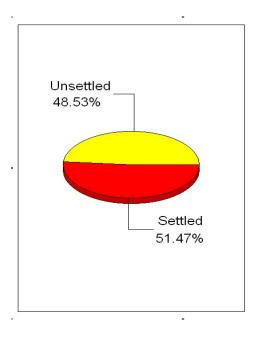
1. The Number of Referred Cases

Between July 1, 2007 and June 30, 2008, 131 cases were referred to mediation. Of the 131 cases, mediation sessions took place in 68 cases and 63 are still pending.

| Status of Case | # of Cases | | |
|----------------|------------|--|--|
| Settled | 35 | | |
| Not Settled | 33 | | |
| Pending | 63 | | |
| Total | 131 | | |

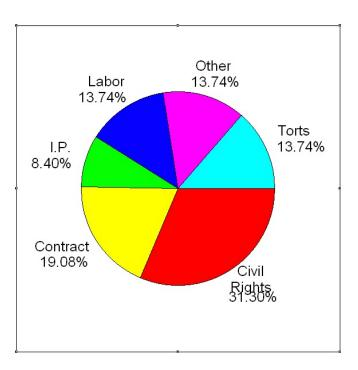
2. The Rate of Settlement at Mediation

Of the settled or unsettled cases in the current period, 35 cases or 51% were settled as a result of mediation. This number does not reflect cases that settled after they returned to the court.



3. Mediation Referrals by Cause of Action

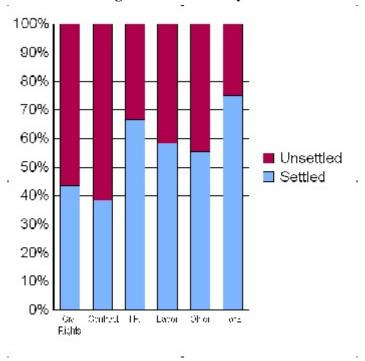
Civil rights, Contract law and Torts accounted for 64% of cases sent to mediation.



| Cause of action | | Percent | | Number | | |
|-----------------|-----------------------------|---------|-----------|---------|-----------|---------|
| | | Settled | Unsettled | Settled | Unsettled | Pending |
| Civil Rights | Americans with Disabilities | 100% | 0% | 2 | 0 | 1 |
| | Jobs | 44% | 56% | 7 | 9 | 14 |
| | Other | 20% | 80% | 1 | 4 | 3 |
| Torts | Personal Injury | 75% | 25% | 6 | 2 | 10 |
| Contract | Franchise | 50% | 50% | 1 | 1 | 2 |
| | Other | 36% | 64% | 4 | 7 | 10 |
| I.P. | Copyright | 50% | 50% | 1 | 1 | 4 |
| | Patent | | | 0 | 0 | 2 |
| | Trademark | 100% | 0% | 1 | 0 | 2 |
| Labor | E.R.I.S.A | 75% | 25% | 3 | 1 | 1 |
| | Fair Standards | 57% | 43% | 4 | 3 | 4 |
| | Other | 0% | 100% | 0 | 1 | 0 |
| Other | Airplane | 100% | 0% | 1 | 0 | 1 |
| | Bankrupcy | 100% | 0% | 1 | 0 | 0 |
| | Insurance | 100% | 0% | 1 | 0 | 3 |
| | Marine | 0% | 100% | 0 | 2 | 0 |
| | Other | 0% | 100% | 0 | 2 | 0 |
| | Personal Property | 100% | 0% | 1 | 0 | 3 |
| | Real Property | | | 0 | 0 | 0 |
| | Securities | | | 0 | 0 | 0 |
| | Truth In Lending | 100% | 0% | 1 | 0 | 0 |

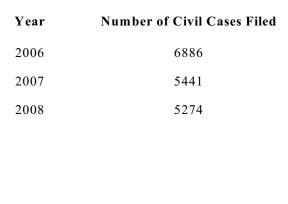
3. The Percentage of Settlement by Cause of Action at Mediation

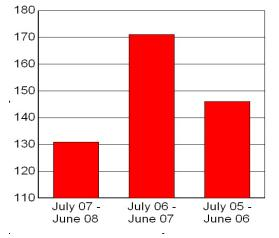
4. The Percentage of Settlement by Cause of Action at Mediation



5. Cases

From the prior year (July 2006 ~ June 2007) to the last year (July 2007 ~ June 2008), 40 fewer cases were referred to mediation. However, note that all Civil cases filed in EDNY have been fewer in number in the last three years as well.

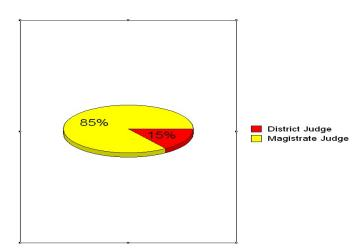




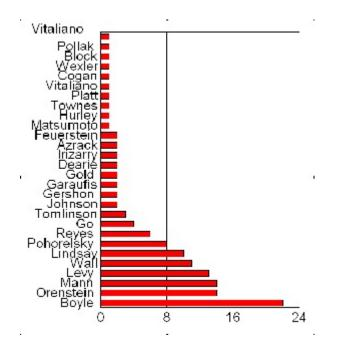
Number of Cases Referred to Mediation by Year

6. Judge Referral Statistics

Out of 131 settled, unsettled, or pending cases sent to mediation, 20 case (15.27 %) were referred by District Court Judges and 111 cases (84.73%) were referred by Magistrate Judges.



Frequency by Judge



Respectfully Submitted,

Gerald P. Lepp

Brooklyn, New York 3/26/09